Ultrasonic Flow Meter Model: MDUF102

Applications

- Water treatment
- Pure water
- Chemical and etc
- Check system meters
- Midstream and down stream(pipelines and refineries)
- Energy sector (e.g. HVAC, geothermal, power plants)

Special features

- Easy to install, reduced installation time and cost
- No pressure head loss, No moving parts to maintain or replace
- BTU function is an option. MDUF 102 could be used as a ultrasonic energy meter.
- Powerful data storage and also support the data sheet analysis software
- Support 1" to 48" and temperature -40 to 130°C



Description

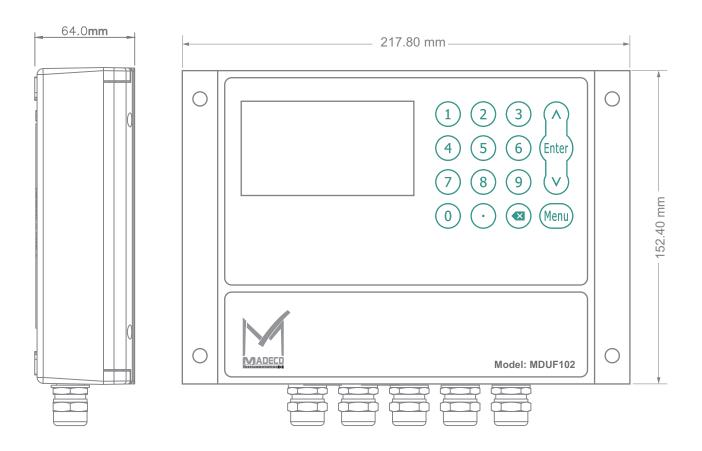
= A	Accuracy class	1% of measured value									
• R	Repeatability	0.2% of measured value									
• F	low range	±0.09 ft/d ~ ±16 ft/s (±0.03 m/s ~ ± 5m/s)									
• T	ransmitter	PC/ABS,IP65									
• F	luid	Water									
P	Pipe material	Carbon steel, stainless steel, PVC and othercompact									
		material pipe									
• C	Dutputs	Analog output:4~20mA,max load 750Ω.									
		Pulse output: 0~10KHz									
s s	D card	16G									
Ir	nterval	1~99999 seconds									
∎ D	Display	240*'128 back light LCD									
• H	lumidity	Up to99% RH,non-condensing									
• T	emperature	Transmitter: -14°F~140°F(-20°C~60°C)									
		Transducer:-40°F~176°F(-40°C~80°C,standard)									
• P	Power supply	10~36VDC/1A									
• T	ransmitter	PC/ABS,IP65									
• T	ransducer	ABS, IP68/Double-shielded transducer cable									
		Standard/maximum cable length:30ft/900ft(9m/274m)									
• T	ransducer cable	Standard cable lenghth: (16ft)									



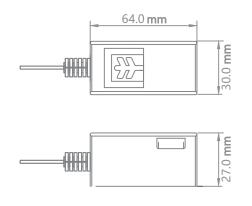


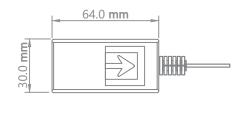
Product size

Transmitter size



Transducer size





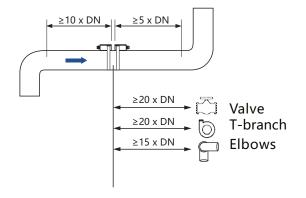






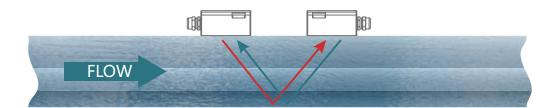
Straight pipe demand

We suggest avoiding the valve, T-branch pipe and elbows if the condition allow. Please satisfied the hardest position installation requirements when you face more than one interfering resource.



Measuring prin ciple

Transfer time technical means the ultrasonic singal from the transducer is transmitted and receved through the moving liquid, there will can be used to calculate flow and velocity.

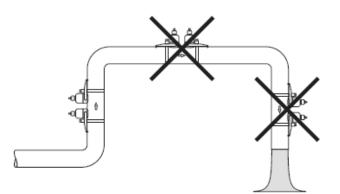




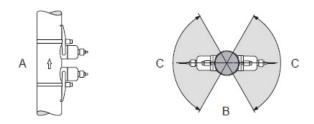


Installation site selection

The first condition for ultrasonic flow meter is the pipe must be full of liquid, the bubbles will greatly influence the accuracy of the measurement, please avoid the follow installation position:



The suggestion installation area is as following:



- A is for upright pipeline, please notice the water direction is from the bottom to top.
- B is for horizontal pipeline, the transducers need to be installed inside the C area, angle for area C, max 120°.



MDUF 102 Ultrasonic Flow Meter

ORDERING CODE	Example: MDUF	102 UL	1	AC	U	PS	C1	М	1	S	т	ST	Note
Type of Transmitter													
UL - Ultrasonic flow meter		UL	-										
Flow Range		-	-										
1 - ±0.09 ft/d ~ ±16 ft/s (±0.03 m/s ~ ± 5m/s)			1	-									
Accuracy				_									
AC - 1%				AC									
Out Put													
N - Not required only totalizer						-							
U - 4 ~ 20 mA. Frequency / pulse					U	-							
O - 4 ~ 20 mA. Frequency / pulse / RTD						_							
M - Modbus RS485						_							
C - Customer													
Pipe Size													
PS - 1" ~ 48" (25mm ~ 1200mm)						PS							
Customer													
Type of Transducers													
C1 - Clamp-on, lp68 / (-40 ~ 80°C)							C1						
C1H - Clamp-on, Ip68 / (-40 ~ 130°C)													
I1 - Insertion, Ip68 / (-40 ~ 130°C)													
Digital Communication													
N - No Communication													
M - Modbus RS485								М					
H - Hart													
F - Foundation fieldbus													
P - Profidbas DP/PA													
Power Supply													
1 - 24 VDC									1				
2 - 220 VDC													
Transducers cable length													
S - Cable standard 9m										S			
C - Customer maximum length to 274m													
Temperature Sensor													
T - Pt1000 sensor 9m											Т		
Options													
CC - Calibration certificate													
ST - SD card 16G												ST	
WA - One year warranty													
Other													







Address: 7191 Yonge street, Toronto, Canada Tel: +16472221281(5 line) Web: www.madecotech.com Email: Info@madecotech.com